## MPS50SL

### Miniature Mechanical-Bearing Screw-Driven Linear Stage

Compact 50 mm width, with travel to 50 mm

Precision ground ball-screw or lead-screw drive

DC servo or stepper motor

**Crossed-roller bearings** 

High resolution (0.1 µm), repeatability  $(\pm 0.75 \,\mu\text{m})$ , and accuracy  $(\pm 1.5 \,\mu\text{m})$ 

High vacuum capable

Compact multi-axis configurations



The MPS50SL is a compact, high-performance linear positioning stage that is perfect for the confines of the laboratory while providing the high reliability required in a production environment. It is the ideal choice for measurement, testing, accurate alignment, and component assembly in space-constrained applications.

### **High Accuracy**

The precision ground ball-screw or lead screw provides exceptional accuracy, repeatability, and ultra-fine positioning resolution capability to 0.1 micron. The DC servomotor is equipped with a rotary encoder. The crossedroller linear bearings provide smooth travel and excellent payload characteristics.

#### **Optional Vacuum Preparation**

The MPS50SL is available with optional vacuum preparation to 10<sup>-6</sup> Torr. It is the perfect compact stage choice for today's demanding vacuum applications in markets such as semiconductor manufacturing and inspection, optics fabrication, and military/aerospace.

#### **Highly Configurable**

An optional breadboard mounting plate provides direct mounting to both English and metric breadboards. Any of the models can be mounted in an XY configuration and, with the right-angle L-bracket, in XYZ configurations. It can also be directly mounted to the larger MPS75SL stage. The MPS50SL is a member of the MPS (Miniature Positioning Stage) family of linear, rotary, goniometer, and vertical lift and Z stages. Two or more stages can easily be mounted together in numerous combinations using standardized mounting patterns and adapter plates.



MPS50SL with MPS75SL in a dual-axis XY configuration.

#### MPS50SL SPECIFICATIONS

Mechanical Specifications		MPS50SL-025	MPS50SL-050		
Travel		25 mm	50 mm		
	1.0mm/revBallScrew	Uncalibrated	±3.0 μm	±4.0 μm	
Accuracy		Calibrated <sup>(1)</sup>	±1.5 μm	±1.5 μm	
Accuracy	0.5 mm/rev Lead Screw	Uncalibrated	±5.0 μm	±7.5 μm	
		Calibrated <sup>(1)</sup>	±2.0 μm	±2.5 μm	
Resolution 1.0 mm/rev Ball Scr			0.1 μm	0.1 μm	
(Minimum Incremental Motion)	0.5 mm/rev Lead Screw		0.1 μm	0.1 μm	
Donostokility (Di Divostion al)(1)	1.0 mm/rev Ball Screw		±0.75um	±0.75 μm	
Repeatability (Bi-Directional)(1) 0.5 mm/rev Lead		rew	±1.5 μm	±1.5 μm	
Straightness		±2.0 μm	±3.0 μm		
Flatness		±2.0 μm	±3.0 μm		
	1.0mm/revBallScrew	DC Motor (-M1)	5 mm/s	5 mm/s	
Maximum Spand		Stepper Motor (-M2)	1 mm/s	1 mm/s	
Maximum Speed	0.5 mm/rev Lead Screw	DC Motor (-M1)	2.5 mm/s	2.5 mm/s	
		Stepper Motor (-M2)	0.5 mm/s	0.5 mm/s	
	Horizontal		5 kg	5 kg	
Load Capacity (2)	Side		5 kg	5 kg	
	Vertical		2.5 kg	2.5 kg	
Stage Mass		0.85 kg 0.9 kg			
Material		Anodized Aluminum Body			

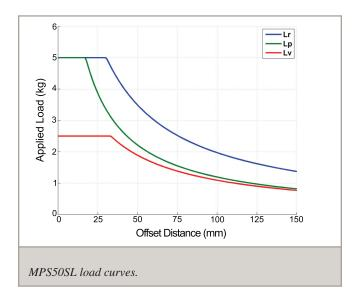
- Notes:

  1. With Aerotech controllers.

  2. Payload specifications are single-axis system.

  3. Excessive duty cycle may impact stage accuracy.

  4. Specifications are for single-axis systems, measured 25 mm above the tabletop.

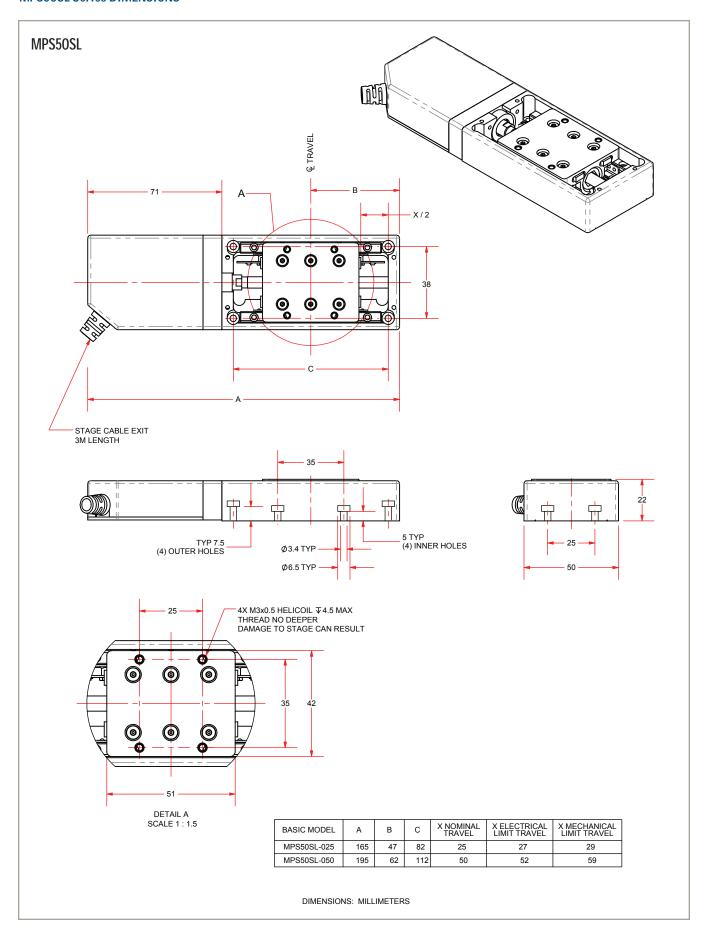


#### MPS50SL SPECIFICATIONS

Electrical Specifications		DC Motor (-M1) (Standard and VAC)	Stepper Motor (-M2) (Standard and VAC)	
Drive System		DC Brush Servomotor with 14:1 Gearbox	24 VDC Bipolar Stepper Motor with 43:1 Gearbox	
Feedback		512 lines/rev Rotary Encoder	N/A	
	1.0 mm/rev Ball Screw	0.0348 μm	0.0484 µm @ 480 steps/rev Motor Resolution	
Electronic Resolution	0.5 mm/rev Lead Screw	0.0174 μm	0.0242 μm @ 480 steps/rev Motor Resolution	
Maximum Bus Voltage		48 VDC	48 VDC*	
Limit Switches		5 V, Normally Closed	5 V, Normally Closed	

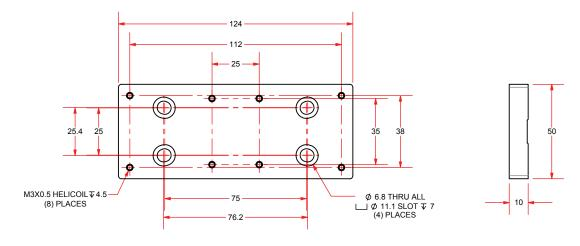
<sup>\*</sup>With Aerotech control System.

Recommended Controller			
Multi-Axis	A3200	Npaq/Npaq MR/Ndrive MP	
	Ensemble	Ensemble LAB/Epaq/Epaq MR/Ensemble MP	
Single Axis	Soloist	Soloist MP	

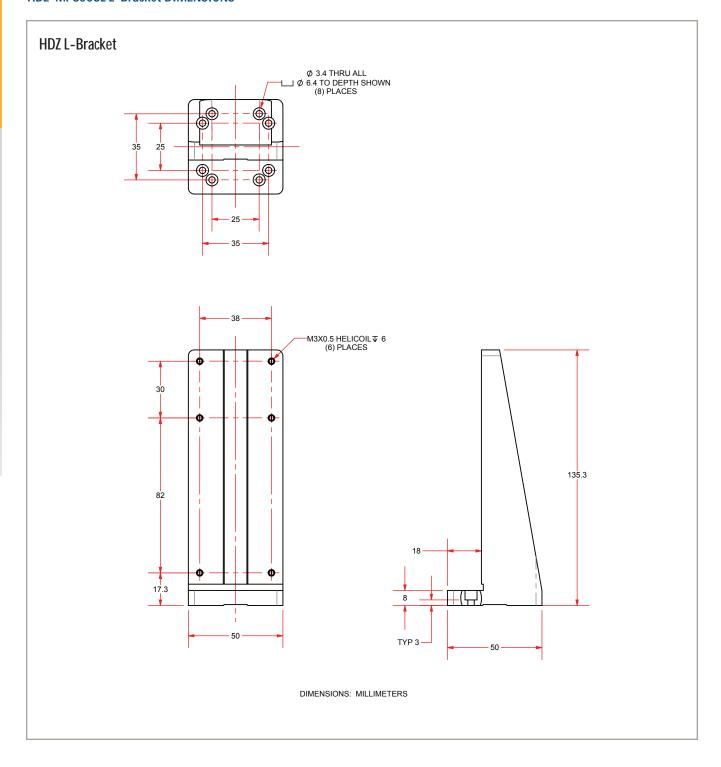


# MPS50SL Mounting Plate DIMENSIONS MPS50SL-025 ф 25.4 25 35 M3X0.5 HELICOIL (8) PLACES - Ø 6.8 THRU ALL ∟ Ø 11.1 SLOT ▼ 7 (4) PLACES 10 50.8





DIMENSIONS: MILLIMETERS



#### MPS50SL Series ORDERING INFORMATION

#### MPS50SL Miniature Mechanical-Bearing Screw-Driven Linear Stage

#### Travel (Required)

-025	25 mm travel stage
-050	50 mm travel stage

#### **Drive Screw (Required)**

-BS	Precision-ground ball screw, 1 mm/rev
-LS	Precision-ground lead screw, 0.5 mm/rev

#### Vacuum Preparation (Optional)

-HV High vacuum preparation to 10-6 Torr

#### Motor (Required)

-M1	DC servomotor		
-M2	Stepper motor		

#### Mounting Plate (Optional)

-MP Optical table mounting plate

#### Metrology (Required)

-PL0	No metrology	perfor	mance	e plot	S

-PL1 Metrology, uncalibrated with performance plots

-PL2 Metrology, calibrated (HALAR) with performance plots

#### Integration (Required)

Aerotech offers both standard and custom integration services to help you get your system fully operational as quickly as possible. The following standard integration options are available for this system. Please consult Aerotech if you are unsure what level of integration is required, or if you desire custom integration support with your system.

-TAS Integration - Test as system

Testing, integration, and documentation of a group of components as a complete system that will be used together (ex: drive, controller, and stage). This includes parameter file generation, system tuning, and documentation of the system configuration.

Integration - Test as components -TAC

Testing and integration of individual items as discrete components that ship together. This is typically used for spare parts, replacement parts, or items that will not be used together. These components may or may not be part of a larger system.

#### Accessories (to be ordered as separate line item)

Right angle bracket, MPS50SL HDZ-MPS50SL

HDZ-MPS50SL-HV Right angle bracket, MPS50SL, high vacuum preparation to 10-6 Torr