Ndrive Linear Series

Digital Servo Amplifiers – Linear

Output power range of 10 or 20 A peak with ±10 to ±80 VDC bus

2- or 3-phase AC line input or DC input

CE approved and NRTL safety certification; follows the 2011/65/EU RoHS 2 Directive

Linear power stages

Digital current, velocity, and position loops for improved motion stability

Optional integrated encoder multiplier for higher throughput and reduced wiring

Flexible design provides ability to drive brushless and DC brush-type servomotors as well as stepping motors

Encoder or resolver feedback

The Ndrive[®] family of digital servo amplifiers are high performance discrete drives used with the Automation 3200 motion controller. These drives are capable of controlling brushless, DC brush, and stepper motors over a wide range of operating voltages and currents. Based on a common architecture, Ndrive amplifiers perform both current- and position-loop closures digitally.

The use of high-performance double-precision processors allows these drives to generate ultra-smooth motion profiles. Servo system response is optimized with the use of up to eight second-order loop-shaping filters, precise timealigned feed-forward and other proprietary techniques with loop closure rates up to 20 kHz.

The Ndrive family includes several versions of low noise, ultra-high-performance linear drives. The Ndrive series provides high bandwidth and superb linearity required for the ultimate in velocity regulation as well as positional stability. The HLe offers the ability to use resolver or



Ndrive HLe

Ndrive ML

inductosyn sensors and provides the highest level of encoder interpolation. For low-power, high precision systems use the Ndrive ML.

Options for the Ndrive family include integral encoder interpolation, one- to three-axis position synchronized output (PSO), automatic brake control, digital and analog I/O expansion, absolute encoder interface, and one- or twochannel resolver interfaces. An optional dedicated ethernet port is available on the HLe drives for connection to thirdparty I/O expansion devices. This provides the potential to connect to a large number of I/O points typically required for PLC-type applications.

Any combination of Ndrive amplifiers may be connected to the Automation 3200 FireWire® network, allowing the system to be customized as needed.



Ndrive HLe Width: 206.9 mm Height: 234.3 mm



Ndrive ML Width: 92.1 mm Height: 141.0 mm

Ndrive Comparison Chart	Ndrive HLe	Ndrive ML		
PC Interface	FireWire®	FireWire®		
Current Output, Peak ⁽¹⁾	10-20 A ⁽²⁾	10 A ⁽²⁾		
Current Output, Continuous ⁽¹⁾	5-10 A ⁽²⁾	5 A ⁽²⁾		
Bus Voltage	±40-80 VDC ⁽³⁾	±40 VDC ⁽³⁾		
Amplifier Type	Linear	Linear		
Motor Supply Voltage	2 Phase AC	DC		
Standard I/O ⁽⁵⁾	4-DO/6-DI 1-AO/1-AI	1-Al		
Expansion I/O ⁽⁵⁾ (Additional to Base I/O)	16-DO/16-DI 3-AO/3-AI	8-DO/8-DI 1-AO/1-AI		
Single Axis PSO ⁽⁶⁾	Yes	Yes		
Dual Axis PSO ⁽⁶⁾	Yes	No		
Triple Axis PSO ⁽⁶⁾	Yes No			
Ethernet Capable for Third-Party I/O	Yes	No		

Notes: 1. Peak value of the sine wave; rms current for AC motors is 0.707 * ${\rm A}_{pk}$

Load dependent.
Output voltage is load dependent.
External transformer required.
DO = Digital Output; DI Digital Input; AO = Analog Output; AI = Analog Input.
PSO not available on Ndrive ML when using integral MXU.

Ndrive HLe SPECIFICATIONS

Drives	Ndrive H
	Motor Style
S	Motor Supply
ifie	Control Supp
Ndrive [®] Linear Ampli	Bus Voltage ⁽²
	Peak Output
	Continuous C
	Digital Inputs
	Digital Outpu
	Analog Input
	Analog Outpu
	Dedicated Av

Ndrive HLe	Units	10-40	20-40	10-60	10-80
Motor Style			Brush, Brushless	, Stepper, Voice Coil	
Motor Supply	VAC		115/230; 50/60 H	z; Factory Configured	
Control Supply ⁽¹⁾	VAC	85-240; 50/60 Hz			
Bus Voltage ⁽²⁾	VDC	±40	±40	±60	±80
Peak Output Current (1 sec) ^(3,4)	Apk	10	20	10	10
Continuous Output Current ^(3,4)	A _{pk}	5	10	5	5
Digital Inputs			6 Optically Isola	ted (2 High Speed)	
Digital Outputs			4 Optica	ally Isolated	
Analog Inputs		One 16-bit Differential; ±10 V			
Analog Outputs		One 16-bit Single-Ended			
Dedicated Axis I/O on Feedback Connector		Three Limit Inputs (CW, CCW, Home); Three Hall Effect Inputs (A, B, C); Three High-Speed differential Inputs (sin, cos, mkr for encoder); Motor Over-Temperature Input			
Dedicated I/O on Auxiliary Feedback Connector		sin, cos, mkr for Aux Enc; Aux Enc can be used for PSO Output			
I/O Expansion Board ⁽⁵⁾		16/16 Digital Opto-Isolated; 3 Analog In (±10 V, 16-bit Differential); 3 Analog Out (±10 V, 16-bit)			
High Speed Data Capture		Yes (50 ns Latency)			
Automatic Brake Control		Standard; 24 V at 1 A			
Emergency Stop Sense Input (ESTOP) ⁽⁶⁾		Standard; 24 V Opto-Isolated			
Position Synchronized Output (PSO)		Single Axis Standard, Two/Three Axis Optional			
Can Output Multiplied Encoder		Yes			
Can Output Square Wave Encoder		Yes			
Primary Encoder Input Frequency		32 MHz Square Wave Standard; 500 kHz Sine Wave (MXH)			
Secondary Encoder Input Frequency		32 MHz Square Wave			
Encoder Multiplication		Up to x65536 with Quadrature Output (MXH)			
Absolute Encoder		Renishaw Resolute BiSS; EnDat 2.1; EnDat 2.2			
Resolver Interface		Optional; 1 or 2 Channel; 16-bit			
Internal Shunt Resistor		N/A			
External Shunt		N/A			
Ethernet		Optional			
USB		No			
RS-232		No			
FireWire		Yes			
Fieldbus		Modbus TCP; Ethernet/IP			
Current Loop Update Rate	kHz	20			
Servo Loop Update Rate	kHz	8			
Power Amplifier Bandwidth	kHz		Selectable Th	hrough Software	
Minimum Load Inductance	mH			0	
Operating Temperature	°C	0 to 50			
Storage Temperature	°C	-30 to 85			
Weight	kg (lb)	10.36 (22.8)			
Standards		CE approv	ved, NRTL safety certific	cation, EU 2015/863 RoH	S 3 directive
Notes:					

Notes: 1. "Keep Alive" supply. 2. Output voltage dependent upon input voltage. 3. Peak value of the sine wave; rms current for AC motors is 0.707 * A_{pt}.

Load dependent.
Requires I/O option.
Requires external relay to remove motor supply power.

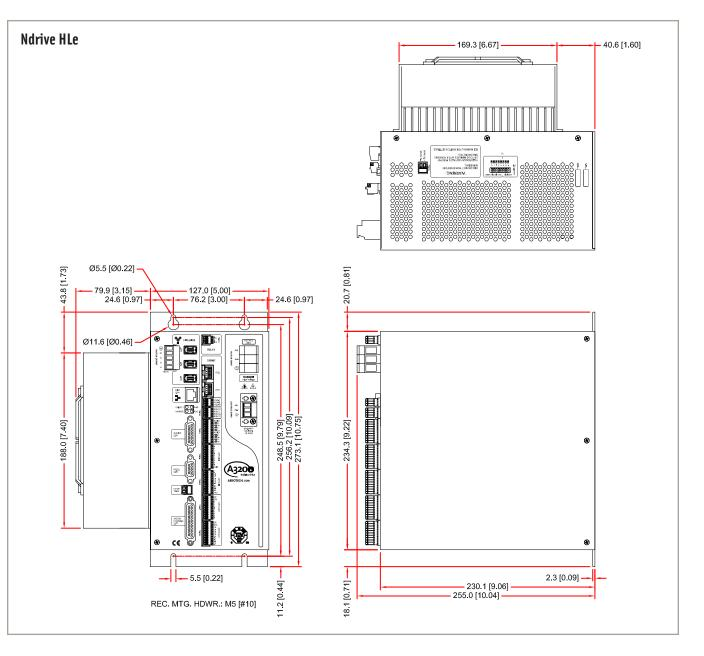
Ndrive ML SPECIFICATIONS

Ndrive ML	Units		
Motor Style		Brush, Brushless, Stepper, Voice Coil	
Motor Supply	VDC	±40 max	
Control Supply ⁽¹⁾	VDC	18-36 VDC	
Bus Voltage ⁽²⁾	VDC	±40	
Peak Output Current (1 sec) ^(3,4)	A _{pk}	10	
Continuous Output Current ^(3,4)	A _{pk}	5	
Digital Inputs		N/A	
Digital Outputs		N/A	
Analog Inputs		One 16-bit Differential; ±10 V	
Analog Outputs		N/A	
Dedicated Axis I/O on Feedback Connector		Three Limit Inputs (CW, CCW, Home); Three Hall Effect Inputs (A, B, C); Three High-Speed differential Inputs (sin, cos, mkr for encoder); Motor Over-Temperature Input	
Dedicated I/O on Auxiliary Feedback Connector		N/A	
I/O Expansion Board ⁽⁵⁾		8/8 Digital Opto-Isolated; 1 Analog In (±10 V, 16-bit Differential); 1 Analog Out (±5 V, 16-bit); sin, cos, mkr for Aux Enc; Aux Enc can be used for PSO Output	
High Speed Data Capture		Yes (50 ns Latency)	
Automatic Brake Control		Optional	
Emergency Stop Sense Input (ESTOP) ⁽⁶⁾		Standard; 24 V Opto-Isolated	
Position Synchronized Output (PSO)		Single Axis Only	
Can Output Multiplied Encoder		Yes (MXH Only)	
Can Output Square Wave Encoder		Yes	
Primary Encoder Input Frequency		32 MHz Square Wave Standard; 2 MHz Sine Wave (MXU or MXH)	
Secondary Encoder Input Frequency		32 MHz Square Wave	
Encoder Multiplication		Up to x4096 (MXU); Up to x65536 with Quadrature Output (MXH)	
Resolver Interface		N/A	
Internal Shunt Resistor		N/A	
External Shunt		N/A	
Ethernet		N/A	
USB		No	
RS-232		No	
FireWire		Yes	
Fieldbus		Modbus TCP; Ethernet/IP	
Current Loop Update Rate	kHz	20	
Servo Loop Update Rate	kHz	8	
Power Amplifier Bandwidth	kHz	Selectable Through Software	
Minimum Load Inductance	mH	0	
Operating Temperature	°C	0 to 50	
Storage Temperature	°C	-30 to 85	
Weight	kg	1.0	
Standards		CE approved, NRTL safety certification, EU 2015/863 RoHS 3 directive	

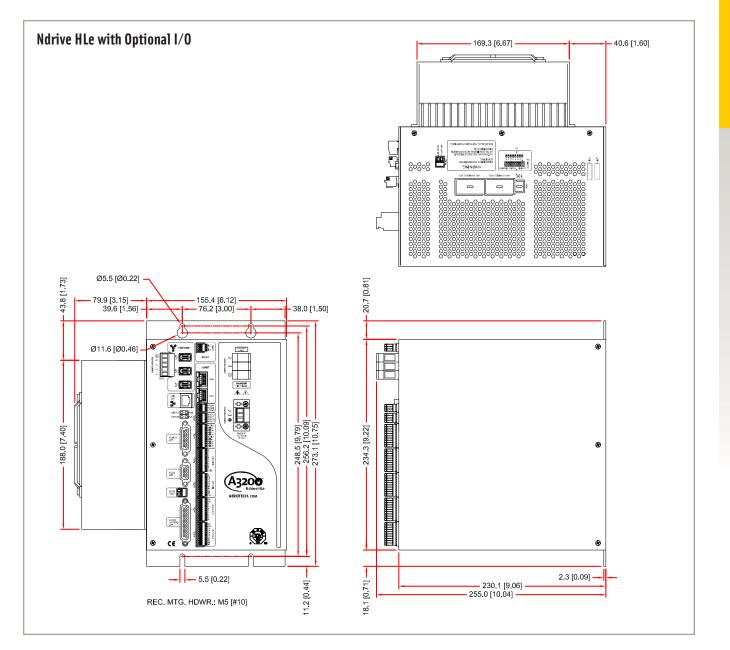
Notes: 1. "Keep Alive" supply. 2. Output voltage dependent upon input voltage. 3. Peak value of the sine wave; rms current for AC motors is 0.707 * A_{Pt}.

Load dependent.
Requires I/O option.
Requires external relay to remove motor supply power.

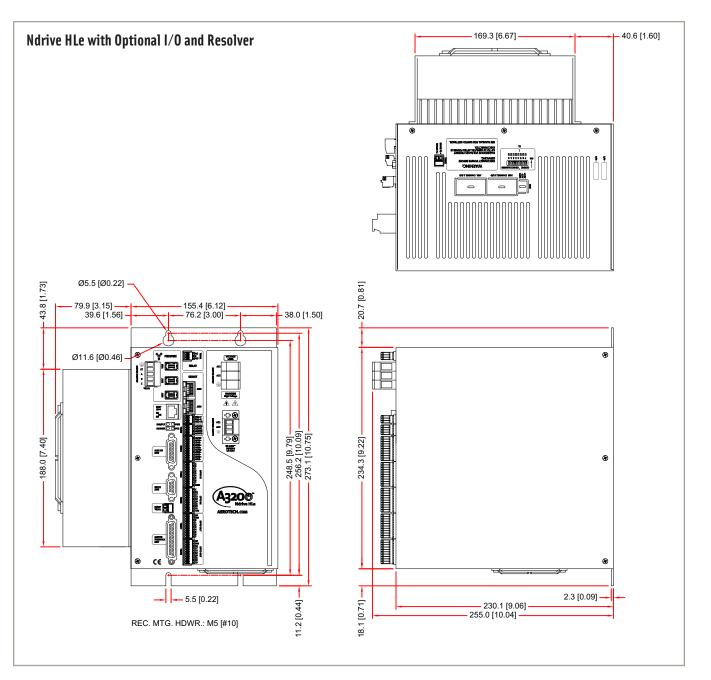
Ndrive HLe DIMENSIONS

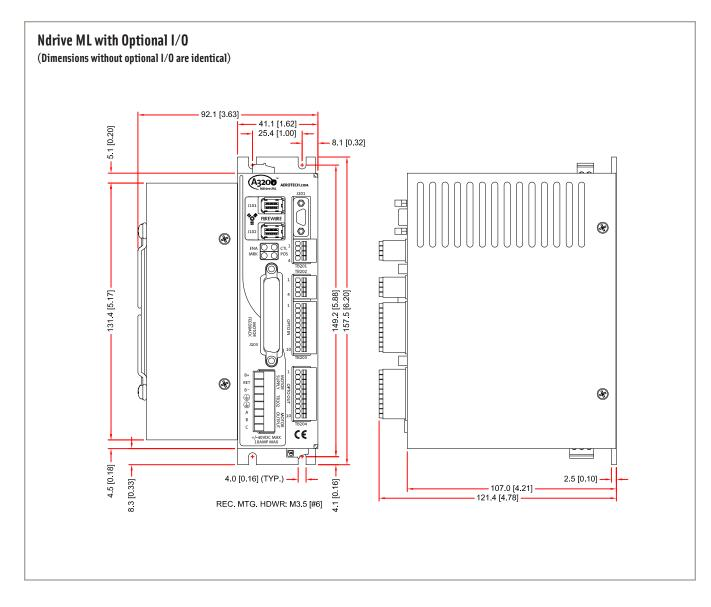


Ndrive HLe DIMENSIONS



Ndrive HLe DIMENSIONS





Ndrive Ordering Information

Visit Aerotech's website for complete ordering information.