

Hexapod Six-DOF Positioning System HexGen® HEX300-230HL

Unmatched Performance, Superior Design

Our HEX300-230HL HexGen hexapod combines high speeds and sub-micrometer precision to eliminate compromises on application specifications. Driven by our AC brushless, slotless servo motors and actuated with six high-accuracy struts built with precision preloaded bearings and ball screws, the HEX300-230HL delivers maximum device lifetime, increased drive stiffness, higher positioning accuracy and superior minimum incremental motion (20 nm in XYZ and 0.2 μ rad for $\theta_{\nu}\theta_{\nu}\theta_{\nu}$).

Key Applications

The HEX300-230HL is the premier medium load, ultra-precision hexapod for many demanding applications, including:

- Sensor testing
- Synchrotron sample manipulation
- Optics manipulation
- Semiconductor manufacturing & inspection
- Satellite sensor testing

KEY FEATURES:

- Six degree-of-freedom positioning with LINEAR TRAVELS TO 60 MM & ANGULAR TRAVELS TO 30°
- Precision design with GUARANTEED POSITIONING ACCURACY SPECIFICATIONS
- ♦ MINIMUM INCREMENTAL MOTION to 20 nm in XYZ & 0.2 μrad in θ_νθ_νθ_γ
- ◆ Flexible configurations & customization
- Vacuum preparation available upon request
- Powerful controls & software with
 VISUALIZATION OF WORK & TOOL
 COORDINATE SYSTEMS

HEX300-230HL SPECIFICATIONS

Mechanical Specifications			HEX300-230HL					
Axis			Х	Υ	Z	A (θ _x)	B (θ _y)	C (0 _z)
Travel ⁽¹⁾			55 mm	60 mm	25 mm	15 deg 30 d		30 deg
Axis Positioning Accuracy ^(2,3)	Over Full Travel	Standard (-PL3)	±4 μm		±3 μm			±25 µrad (±5.2 arc-sec)
		ULTRA (-PL4)	±1 μm		±0.75 μm	±10 μrad (±2.1 arc-sec)		ec)
Resolution (Minimum Incremental Motion)			20 nm			0.2 μrad (0.04 arc sec)		
Bidirectional Repeatability, pk-pk ⁽³⁾			±0.75 μm		±0.35 µm	±5 μrad (±1 arc sec)		
Unidirectional Repeatability, pk-pk			±0.35 μm		±0.15 μm	±2.5 μrad (±0.5 arc sec)		
Maximum Speed ⁽⁴⁾			50 mm/s		25 mm/s	15 deg/s		30 deg/s
Load Capacity, All Positions ⁽⁵⁾ Vertical Horizontal		45 kg						
		21 kg						
Holding Capacity, De-Energized ⁽⁶⁾			14 kg					
Stage Mass			12 kg					
Material			Anodized Aluminum Platform and Base; Steel Used in Joints and Inside Struts					

Notes:

- 1. Travels are mutually-exclusive. Consult our HexGen workspace simulator for detailed workspace sizing.
- 2. Measured with single-axis moves at a height of 50 mm above the moving platform. Results can be payload and workpoint dependent.
- 3. X, Y, Z performance certified as standard. X, Y, Z, A, B, C performance certified with ULTRA.
- 4. Requires the selection of an appropriate amplifier with sufficient voltage and current.
- 5. Centered loading consult load curves.
- 6. Horizontal base plate, centered loading consult load curves.

Electrical Specifications	HEX300-230HL				
Drive System	Precision Ball Screw, Brushless Servomotor				
Feedback	Noncontact Encoder – Incremental and Absolute Options				
Maximum Bus Voltage	80 VDC				
Limit Switches	5 V, Normally-Closed (Located on Each Strut)				



HEX300-230HL SERIES ORDERING OPTIONS

Feedback (Required)

- -E1 Incremental encoders
- -E2 Absolute encoders

Performance Grade (Required)

- -PL3 Base performance
- -PL4 Ultra high-accuracy performance, ULTRA

Integration (Required)

Aerotech offers both standard and custom integration services to help you get your system fully operational as quickly as possible. The following standard integration options are available for this system. Please consult Aerotech if you are unsure what level of integration is required, or if you desire custom integration support with your system.

-TAS Integration - Test as system

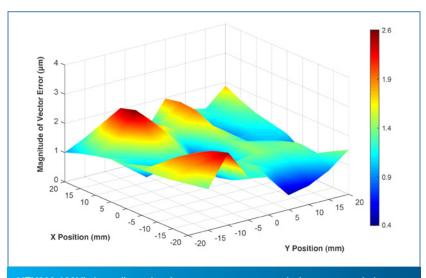
Testing, integration, and documentation of a group of components as a complete system that will be used together (ex: drive, controller and stage). This includes parameter file generation, system tuning and documentation of the system configuration.

-TAC Integration - Test as components

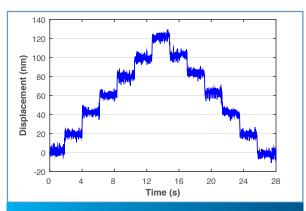
Testing and integration of individual items as discrete components that ship together. This is typically used for spare parts, replacement parts, or items that will not be used together. These components may or may not be part of a larger system.



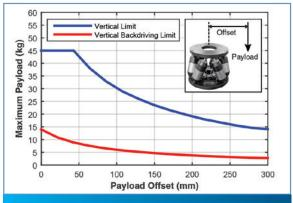
HEX300-230HL SERIES SPECIFICATIONS



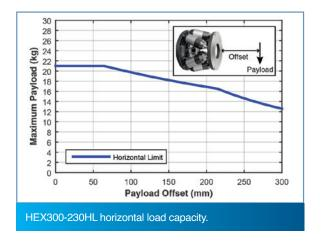
HEX300-230HL three-dimensional accuracy error measured when commanded to move in the XY plane at a Z position of 0 mm. The measurement was taken with three interferometers (X, Y, and Z directions) targeting a three-sided optic. The results show the outstanding three-dimensional accuracy capability of the HEX300-230HL.



Minimum incremental step plot of the X-axis of the HEX300-230HL. All axes of the HEX300-230HL have industry-leading resolutions enabling higher-resolution processes.



HEX300-230HL vertical load capacity.





HEX300-230HL DIMENSIONS

